

Worksheets for Kids by Karen Cossey



WELCOME!

Thanks so much for downloading these worksheets. I hope you and your students will enjoy using them. I had fun putting them together for you—it reminded me of my homeschooling days—I loved resources! (And usually the teaching too, but there were days when a good resource was the only thing keeping me going!) Use If you have ideas or comments you'd like to share with me please contact me at:

karen.cossey@gmail.com. I'd love to receive your feedback.

CINDETZELLA SATZAH

Cinderella Sarah is a collection of 14 stories for ages 5-9. There are worksheets to use with each of the stories. You can download a free e-book version of Cinderella Sarah from:

https://www.karencossey.com/childrens-book-store/#CSSShop A paperback version is also available from the same link.

BOOK REPOTET TEMPLATES SOUTECE TEXTS

You can find copies of each of the books used in the Book Report Templates from my online store here: https://www.karencossey.com/childrens-book-store/







TETZMS OF USE

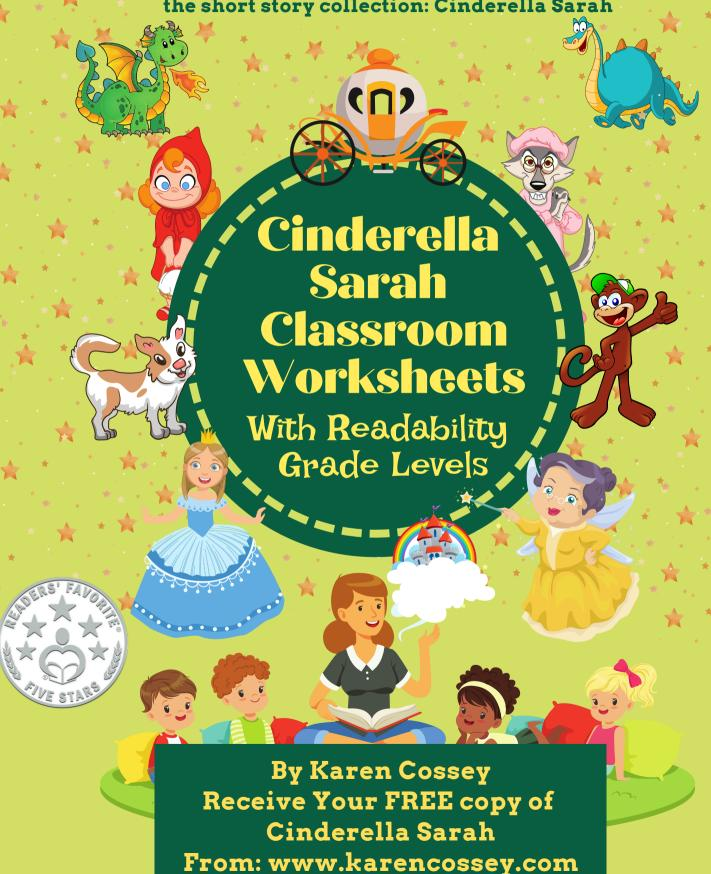
Worksheets for Kids

(Worksheets and Book Report Templates) © 2020 Karen Cossey; https://www.karencossey.com

You have permission to copy and use these worksheets and resources for your personal and classroom use. These worksheets and resources may NOT be sold, hosted, reproduced, repackaged, or redistributed in whole or in part, for any reason. This includes "giving" someone your copy that you are no longer using. Please direct others to my website for them to download themselves. Also, these worksheets and resources can not be stored on any other site (including blog, Facebook, Dropbox, etc.). Note: Graphics used in these worksheets and resources have been purchased and are used with permission.

FOR TEACHERS/ HOMESCHOOL PARENTS

14 Classroom multipage worksheets for use with the short story collection: Cinderella Sarah



CLASSROOM WORKSHEETS FOR STORIES FROM THE FREE EBOOK: CINDERELLA SARAH



CINDETZELLA SATZAH

Cinderella Sarah is a collection of 14 stories for ages 5-9. One of the stories had a readability level of grade 6 (11 years old); but I think that is because the main character's name appears over and over and it has 4 syllables (Dumplepumple)—though I did change the name to Jim to test this theory and it still came out at grade 6—so I will leave it to you to tell me what you think. I thought the content was for a younger age though (the story is 'Dumplepumple the Friendly Troll'). You can download a free e-book version of Cinderella Sarah from https://www.karencossey.com/childrens-book-store/#CSSShop A paperback version is also available from this link.

TETZMS OF USE

Cinderella Sarah Classroom Worksheets © 2020 Karen Cossey https://www.karencossey.com

You have permission to copy and use these worksheets and resources for your personal and classroom use. These worksheets and resources may NOT be sold, hosted, reproduced, repackaged, or redistributed in whole or in part, for any reason. This includes "giving" someone your copy that you are no longer using. Please direct others to my website for them to download themselves. Also, these worksheets and resources can not be stored on any other site (including blog, Facebook, Dropbox, etc.). Note: Graphics used in these worksheets and resources have been purchased and are used with permission.

Table of Contents

		Flesch-		Automated
		Kincaid	Automated	Readability
		Grade	Readability	Index — Grade
Unit	Story	Level	Index	Level
1	Cinderella Sarah	4.4	4.2	Grade 4
2	Dumplepumple the Friendly Troll	6.6	6.5	Grade 6
3	Grandma's Muddled Magic	4.2	4.3	Grade 4
4	The Magical Monster of Doom	4	3.5	Grade 3
5	Finding Pakak	4.5	4.3	Grade 4
6	Eye'll Fix It	3.6	3.6	Grade 3
7	Rainy Day in Venice	3.2	2.5	Grade 1-2
8	Skyhead the Dinosaur	2.5	1.9	Kindergarten
9	The Long Walk Home from Bethlehem	3.2	2	Grade 1-2
10	Survival Class	4.6	4.8	Grade 4
11	Morris The Monkey	2.6	1.9	Kindergarten
12	Carry On Carolina	4.3	3.2	Grade 3
13	Dragonfly Peace	4.2	3.9	Grade 3
14	The Bodyguard	3.3	3.9	Grade 3
	Book Report—Short—The Adventures of			
	Crimson and the Guardian	3.3	3.6	Grade 3
	Book Report—Long—The Adventures of			
	Crimson and the Guardian	3.3	3.6	Grade 3
	Book Report—Short—The Trespasser's			
	Unexpected Adventure	4.2	4.2	Grade 4
	Book Report—Long—The Trespasser's			
	Unexpected Adventure	4.2	4.2	Grade 4



CINDERELLA SARAH

Unit 1:

Grade 4 (Flesch-Kincaid Grade Level: 4.4)

Grade 4 (Automated Readability Index: 4.2)

Find This Story For Free at www.karencossey.com Unit 1 Page 1 Name: Date:

CINDERELLA SARAH

Circle the answer that means the same as the word in bold

Merchant

Trader
Pirate
Actor
Swimmer

Banned

Allowed Frightened Forbidden Cold

Whisk

Dry Something Take Quickly Walk Slowly Type of Fish

Fierce

Loud Windy Wet Strong

Insisted

Required Forgotten Whispered Shared

Ogre

Handsome Prince
Slow Horse
Ugly Monster
Type of Octopus

Name:	Date:



FIERCE

1. Wild and dangerous, ferocious

Beware! A fierce tiger is on the loose.

2. Extremely **strong** or violent

A fierce storm knocked down many trees last night

MERCHANT

1. One who buys goods and sells them for a profit.

Synonyms: dealer, trader

2. An owner of a shop.

The jewelry merchant on the corner is closing her shop.

BAN (Bans, banning, banned)

1. To **forbid** or have an official rule against; prohibit *The law bans driving over the speed limit*

INSIST (Insists, insisting, insisted).

1. To be firm about something; to **require** something to happen or refuse to give up

He insists on being the first one in the lunch line.

OGRE

- 1. an **ugly giant or monster** in folk tales. Ogres ares said to eat people The people in the village told frightening tales of an ogre who live in a cave in the mountain.
- 2. a very evil, ugly, or cruel person

 The football coach can be an ogre when his team loses.

WHISK

1. to brush off or **carry off with a quick light movement**, e.g a sweep of the hand or a brush

She whisked the children off to bed.

He whisked the ashes into the rubbish bin.

2. A utensil used in cooking for beating liquids The chef always uses a whisk to beat eggs

Name:	Date:
	DERELLA SARAH
	THE CHaracters O
usually the characters the stor sometimes there are two or thi	are the characters who appear most often in the story—they are y is "about". In most stories there is only one main character but
Who is the main character in Cinderella Sarah? Draw a picture of him or her below.	Now pick two supporting characters and draw pictures of them In some stories there are several supporting characters.
Pick three adjectives to	Pick three adjectives to describe each supporting character.
describe the main character in the story.	Pick tiffee adjectives to describe each supporting character.

Name:	Date:
	TACADATI

Number the sentences below in the correct order to create a story

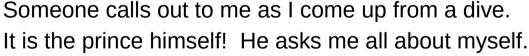
I swim to the waters edge, then run up the bank and jump in again, yelling loudly for fun.

Jim the Gardener arrives and tells me Cook needs me back in the kitchen. I bow to the prince and say goodbye

The prince asks me to perform my play. I try my best and he loves it.

After climbing to the top of the bank, I peer over the edge at the cold water. Taking a deep breath, I jump.

I run down to the river and put my toe in. The water is freezing. There is only one way to get into that water...



Cook threatens to put me in sink with the dirty dishes if I don't go down to the river and wash my hair.

Thankfully I stop myself from acting out Lady Roselle as a snake in front of the prince.

Name:	Date:



Number the sentences below in the correct order to create a story

- I swim to the waters edge, then run up the bank and jump in again, yelling loudly for fun.
- Jim the Gardener arrives and tells me Cook needs me back in the kitchen. I bow to the prince and say goodbye
- The prince asks me to perform my play. I try my best and he loves it.
 - After climbing to the top of the bank, I peer over the edge at the cold water. Taking a deep breath, I jump.
- I run down to the river and put my toe in. The water is freezing. There is only one way to get into that water...
- Someone calls out to me as I come up from a dive.

 It is the prince himself! He asks me all about myself.
 - Cook threatens to put me in sink with the dirty dishes if I don't go down to the river and wash my hair.
 - Thankfully I stop myself from acting out Lady Roselle as a snake in front of the prince.



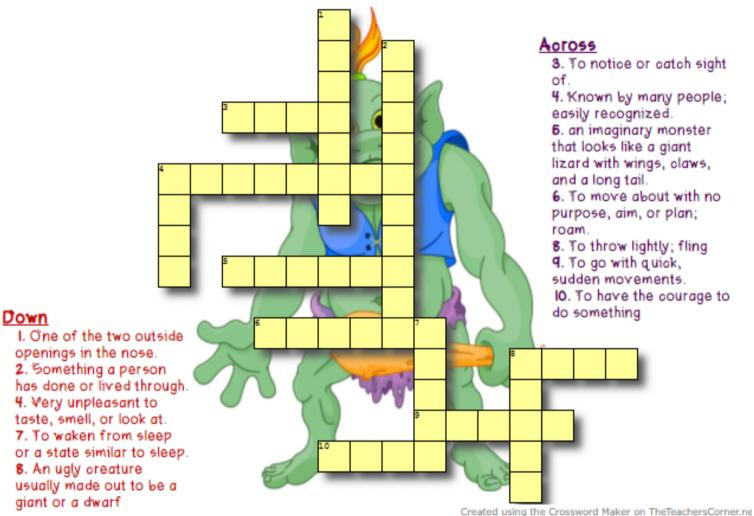
DUMPLEPUMPLE THE FRIENDLY TROLL

Unit 2: Grade 6 (Flesch-Kincaid Grade Level: 6.6) Grade 6 (Automated Readability Index: 6.5)


Find This Story For Free at www.karencossey.com Unit 2 Page 1

DUMPLEPUMPLE THE FRIENDLY TROLL

Complete the crossword puzzle below



Dragon Troll Scoot Rouse Spot Foul Dare Experience Toss Nostril Wander Familiar



Rewrite the story
(or part of the story) of
Dumplepumple the Friendly Troll
from the point of view of the dragon.
Illustrate your story.

Name: Date:



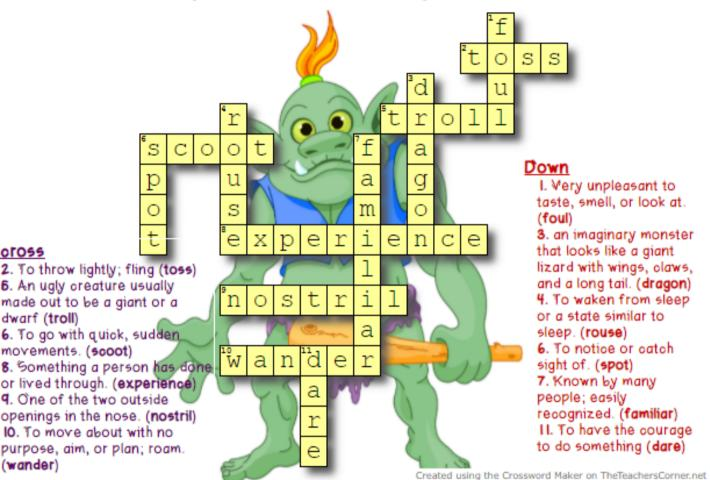
DUMPLEPUMPLE THE FRIENDLY TROLL BY THE DRAGON



uww.karencossey.com		Unit 2 Page

DUMPLEPUMPLE THE FRIENDLY TROLL ANSWER SHEET

Complete the crossword puzzle below



Dragon Troll Scoot Rouse Spot Foul Dare Experience Toss Nostril Wander Familiar



Unit 2 Page 4 CCSS RL.6.4. W6.3

Across

dwarf (troll)

(wander)



Grandma's + Charled Masic

Unit 3 Grade 4 (Flesch-Kincaid Grade Level: 4.2) Grade 4 (Automated Readability Index: 4.3) Find This Story For Free at: www.karencossey.com Unit 3 Page 1 Name: Date:

DIPK DOJUCIO 2'KOCIUKAP

Down

- 2. Causing questions or doubt.
- To ask for something in a sincere or serious way.
- 6. A part or area of something that is divided off as a section of the whole.
- 7. To bring back into the mind from memory; recall.
- 9. Having or showing good sense; wise.



- A long rope with a sliding loop on one end; lariat. It is used to catch running animals such as cattle or horses.
- 4. The act or an instance of making a strong effort to resist or escape, especially by wriggling the body.
- 5. The act, of moving forward in a formal, orderly way.
- 8. To cry in weak, broken sounds.
- 10. To be no longer seen.
- 11. To change the form, look, or shape of.
- 12. To cause to be confused; mix up.

Created using the Crossword Maker on TheTeachersCorner.net
Compartment Disappear Remember Procession Struggle Lasso Whimper Transform Plead Sensible Muddle Suspicious

Complete the crossword using the word list and Across/Down CLues



Create a Wanted Poster for the Wolf.

Draw his picture and write:

- 1. His name
- 2. His Description: height, color, clothes etc
- 3. Why he is wanted
- 4. Where he was last seen
- 5. What to do if you see him

www.karencossey.com

Unit 3 Page 2



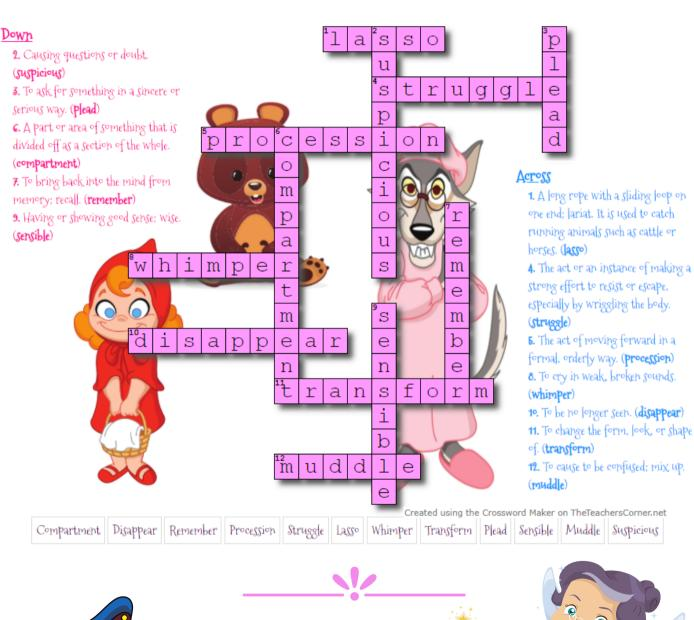
Name: Date:

Activity: Wolf Wanted Poster



Auswer Sheet

DIPKE COLUMN S'ROCKEST







THE MAGICAL MONSTER OF DOOM

Unit 4: Grade 4 (Flesch-Kincaid Grade Level: 4.0) Grade 3 (Automated Readability Index: 3.5) Find This Story For Free at www.karencossey.com Unit 4 Page 1

magical monster of doom































FAVORITE DISGUST HYSTERICAL

SPRAWL

SEEP

in a dictionary. Find all of the words in the word search puzzle.

you live on a yacht which is caught in a storm. Write about how your favorite toys come to life and try and rescue your yacht from sinking Do they succeed?







Name: Date:

Name:	Date:



ANSWER SHEET MAGICAL MONSTER OF DOOM










																		е	s
i	i	m	W	У	S	Y	j	S	q	t	m	k	k	0	f	Z		t	е
d	h	V	S	t	е	r	À	C	a	4	e	b	m	s	У			Z	е
i	Z							(1)							k	Χ		n	p
s	j		S	a	h	a	p	D	е	n	m	W	а		0	С		n	r
g	е		a	С	f	d	g	p	g	0	t	X	m	4	i	u		n	s
u	0			i							7	0	q		b	q		У	е
s	р		i	-1		f	m	d	W	S		р	j		f	Z		r	s
t	р		u	а		r	٧	a	b	٧		n	W		m	b		е	s
Z	р		٧	u		0	r		u	j		j	0		е	0		g	i
Χ	m		р	а		t	s		-	j		у	n		d	р		е	0
S	٧		f	S		h	h					W	q		i	S		b	n
t	t		d	0		r	g	k	Z	q	t	S	У		е	р		W	b
g	h		f	-1		i	q	k	q	٧	t	X	р		v	С		s	b
q	u		Χ	r											а	q		р	r
У	р		f	b	a	r	r	a	С	k	j	p	У	f	П	С		r	у
n	W		d	g	a	-	f	a	٧	0	r	j	t	е	q	r		а	е
X	k																	w	a
n	у	u	t	m	у	a	t	С	u	p	S	е	t	i	i	1	q		0
b	f	W	Z	у	r	g	q	X	0	р	d	g	i	n	t	r	u	d	е













(usually plural) a building where soldiers live for a short amount of time. barrack disaust to cause strong dislike or illness in. favorite a person or thing preferred over others. any collection of bubbles formed on a liquid. froth happen to take place; occur.

hysterical having or likely to have fits of wild behavior such as laughing or crying. intrude to enter or thrust oneself in when not invited or welcome.

medieval of, or having to do with the Middle Ages. to spread or flow through gradually. seep

session a single continuous period of time for an activity e.g. lessons, study, etc. sprawl to lie, sit, or fall with the arms and legs spread out in a loose or relaxed wav.

www.karencossey.com disturbed or bothered. upset CCSS RL 34 36 W 33A Unit 4 Page 5



FINDING PAKAK

Unit 5: Grade 4 (Flesch-Kincaid Grade Level: 4.5) Grade 4 (Automated Readability Index: 4.3)

Find This Story For Free at www.karencossey.com
Unit 5 Page 1


FINDING PAKAK

Across

- **3.** The act of drawing closer to something
- **5.** A sudden or abrupt strong increase.
- **6.** An Eskimo hut usually built of blocks of snow or sod in the shape of a dome.

<u>Down</u>

- To observe or plot the moving path or something.
- 2. An arrangement of straps for holding something to the body
- **4.** To cause to feel resentment or indignation.
- 5. A close and affectionate embrace.



Track Snuggle Harness Offend Approach Surge Igloo

Complete the crossword using the word list and Across/Down Clues



Write an Advertisement for a holiday in an igloo.

Name:	Date:	
	• • • • • • • • • • • • • • • • • • • •	

www.karencossey.com Unit 5 page 3

ANSWETZ SHEET FINDING-PAKAK

Across

- 3. The act of drawing closer to something (approach)
- 5. A sudden or abrupt strong increase. (surge)
- 6. An Eskimo hut usually built of blocks of snow or sod in the shape of a dome. (igloo)

S

n

u

g

u


r

q

Down

- 1. To observe or plot the moving path or something. (track)
- 2. An arrangement of straps for holding something to the body (harness)
- 4. To cause to feel resentment or indignation. (offend)
- 5. A close and affectionate embrace. (snuggle)





Track

Snuggle Harness

Offend | Approach | Surge | Igloo





Unit Six:

Grade 3 (Flesch-Kincaid Grade Level: 3.6)

Grade 3 (Automated Readability Index: 3.6)

Find This Story For Free at www.karencossey.com

Unit 6 Page 1

EYE'LL FIX IT

Write the letter of the correct match next to each definition.

Created on TheTeachersCorner.net Match-up Maker

		a. to walk of stand in an unsteady way of with a need for
1.	stagger	SuppoRt.
2.	caretaker	b. eerie and mysterious
3.	adjustment	C. to Keep away from
4.	SpooKy	d. across from; facing.
5.	Rumormonger	e. a person who takes care of a building or other property.
6.	suggest	f. a person who spreads rumors or gossip
7.	avoid	g. CORRECTLY
8.	fRustRate	h. to fill with alarm; to cause to be unpleasantly surprised
q	opposite	i. to put forth for thinking about; propose.
10.	pRopeRLy	j. to cause feelings of discouragement or annoyance
11.	horrify	K. REGULARLY OR WITH VERY GREAT FREQUENCY.
12.	Constantly	L. the process of changing or fixing something.



Design and decorate a menu for a pizza parlor. Come up with your own list of pizza toppings. Add a section for desserts (e.g. ice-cream sundae, hot apple pie, etc) and another for drinks (lemonade, orange juice, bahana milkshake etc).

Remember to include the price for each item.



www.karencossey.com


Unit 6 Page 3

EYE'LL FIX IT ANSWETZ SHEET

Created on TheTeachersCorner.net Match-up Maker

	а		a. to walk or stand in an unsteady way or with a need for
1.	q	Stagger	Support.
2.	е	caretaker	b. eerie and Mysterious
3.	L	adjustment	C. to keep away from
4.	b	spooky	d. across from; facing.
5.	f	Rumormonger	e. a person who takes care of a building or other property.
6.	ĺ	suggest	f. a person who spreads rumors or gossip
7.	С	avoid	g. Correctly
8.	j	fRustRate	h. to fill with alaRM; to cause to be unpleasantly surprised
q.	d	opposit6	i. to put forth for thinking about; propose.
10.	g	pRopeRLy	j. to cause feelings of discouragement or annoyance
11.	h	horrify	K. Regularly or with very great frequency.
12.	K	Constantly	L. the process of changing or fixing something.





Rainy Day in Venice

Unit 7: Grade 3 (Flesch-Kincaid Grade Level: 3.2) Grade 1-2 (Automated Readability Index: 2.5)

Find This Story For Free at www.karencossey.com
Unit 7 Page 1

Name:	Date

Rainy Day in Venice


Use a dictionary to look up the meaning of any word you don't know from the list below. Next, find each word in the heart word search.







N G Q R W Q O F D R K I X A
C P E E N Q T I B B W K F A
G O T J R Y P J E H T A L
Y U P P Z G L P U E P D
S R G R C R M F U J
H I L A I E U K
Q T D O F H
C P X W





BERET GONDOLA MISPLACED TOURIST CANAL LURK SCURRY VOLUNTEER





Use the speech bubbles on the next page to write a conversation that might occur between two characters from the story, 'Rainy Day in Venice.'

Draw the characters.


Name: Rainy Day in Venice Date:

www.karencossey.com

Unit 7 Page 3


Name: Rainy Day in Venice Date: Unit 7 Page 4

www.karencossey.com



beret a soft, round, flat cap with a snug headband. a channel of water made by humans for boat transportation or for canal bringing water to crops. downpour a very heavy rain. a long, narrow boat with a flat bottom and high curved ends, propelled gondola by a person standing at the stern using a long pole. Gondolas are used for carrying passengers on the canals of Venice, Italy. to be hidden; lie in wait. lurk mimic to copy or imitate. to put in a wrong place; lose. misplace to move quickly or in a hurried way. scurry the total of goods ready for sale by a merchant or business. www.karencossey.com stock a person who is travelling for pleasure. tourist

CCSS RL.3.3, RL3.4, W 3.3B **volunteer** a person who offers to work or help without pay. Unit 7 Page 5



SKYHLAD THL DINOSAUR

Unit 8:

Grade 2 (Flesch-Kincaid Grade Level: 2.5)

Kindergarten (Automated Readability Index: 1.9)

Find This Story For Free at www.karencossey.com Unit 8 Page 1 Name: Date:

SKYHLAD THL DINOSAUR

WIZITE THE LETTERZOF THE CORZECT MATCH NEXT TO EACH DEFINITION.

Created on TheTeachersCorner.net Match-up Maker

		A. TO FORM IN THE MIND A THOUGHT,
ı.	IMAGINE	PICTURE, OR IMAGE OF.
2.	PIERCE	B. TO DRIBBLE FROM THE MOUTH; DROOL.
3.	MURMUR	C. A QUICKER OR MORE DIRECT ROUTE.
4.	DANGEROUS	D. TO READ OR LOOK OVER QUICKLY.
5.	FLICKER	E. LOCATED CLOSE AT HAND; NOT FAR AWAY.
		F. TO SEARCH INTO OR TRAVEL IN FOR THE
6	EXPLORE	PURPOSE OF DISCOVERY.
7-	SHORTCUT	G. AMAZING; ASTONISHING.
		H. TO MOVE QUICKLY BACK AND FORTH;
8	STOBBEK	FLUTTER.
9	NEARBY	I. BEING ABLE OR LIKELY TO DO HARM.
		J. THE WAY IN WHICH ONE MAY FACE OR
10.	INCREDIBLE	TRAVEL.
		K. TO PASS OR GO THROUGH WITH (OR AS IF
II	DIRECTION	WITH) SOMETHING SHARP; PENETRATE.
		L. TO MAKE A SOFT, MUFFLED, CONTINUOUS
12.	SCAN	SOUND.





Imagine you are a dinosaur that has been frozen in a glacier.

Now the ice is melting and you come back to life. What type of dinosaur are you? How does your body feel after being frozen for so long? What do you see? What do you hear? What do you smell? What do you do?

Name:	Date:	
come back to life. What type of for so long? What do you see	hat has been frozen in a glacier. Now the ice is melting and yof dinosaur are you? How does your body feel after being from the control of th	zen
		-
		-
		-
		-
<u> </u>		_
www.karencossey.com	Unit 8 Pag	re 3


ANSWEB SHEET


SKYHLAD THL DINOSAUR

WIZITE THE LETTERZ OF THE CORRECT MATCH NEXT TO EACH DEPINITION.

Created on TheTeachersCorner.net Match-up Maker

	A		A. TO FORM IN THE MIND A THOUGHT,
ı.	A	IMAGINE	PICTURE, OR IMAGE OF.
2.	K	PIERCE	B. TO DRIBBLE FROM THE MOUTH; DROOL.
3.	L	MURMUR	C. A QUICKER OR MORE DIRECT ROUTE.
4.	Ţ	DANGEROUS	D. TO READ OR LOOK OVER QUICKLY.
5.	H	FLICKER	E. LOCATED CLOSE AT HAND; NOT FAR AWAY.
	10		F. TO SEARCH INTO OR TRAVEL IN FOR THE
6.	F	EXPLORE	PURPOSE OF DISCOVERY.
7.	C	SHORTCUT	G. AMAZING; ASTONISHING.
	10		H. TO MOVE QUICKLY BACK AND FORTH;
8.	B	STOBBEK	FLUTTER.
9.	E	NEARBY	I. BEING ABLE OR LIKELY TO DO HARM.
	G		J. THE WAY IN WHICH ONE MAY FACE OR
10.	· ·	INCREDIBLE	TRAVEL.
	т		K. TO PASS OR GO THROUGH WITH (OR AS IF
II.	,	DIRECTION	WITH) SOMETHING SHARP; PENETRATE.
	-		L. TO MAKE A SOFT, MUFFLED, CONTINUOUS
12.	a	SCAN	SOUND.





The Long Walk Home From Bethlehem

Unit 9:


Grade 3 (Flesch-Kincaid Grade Level: 3.2)

Grade 1-2 (Automated Readability Index: 2)

Find This Story For Free at www.karencossey.com
Unit 9 Page 1

Name: Date:

the Long Walk Home from Bethlehem



Created using the Crossword Maker on TheTeachersCorner.ne

opposite Expensive Constantly Progress Comfortable Carpenter Shady Conversation

Across

3. A woodworker who makes or repairs wooden objects

4. Feeling at ease

5. In the shade

6. Altogether together different in nature or quality or significance.7. High in price or costing a lot of

High in price or costing a lot of money

Down

- 1. The act of moving forward toward a goal.
- 2. Talk between people
- 4. Without interruption, unceasingly

Complete the crossword using the word list and Across/Down Clues



Imagine you are the donkey carrying mary to Bethlehem. You stop to talk to some people who also have a donkey. Write your conversation (in english!) with the other donkey.

Name:

The Long Walk Home From Bethlehem

Date:





Name:

The Long Walk Home From Bethlehem

Date:






www.karencossey.com

Unit 9 Page 4

Answer Sheet

the Long Walk Home from Bethlehem



Created using the Crossword Maker on TheTeachersCorner.r

opposite Expensive Constantly Progress Comfortable Carpenter Shady Conversation

Across

- 3. A woodworker who makes or repairs wooden objects (carpenter)
- 4. Feeling at ease (comfortable)
- 5. In the shade (shady)
- 6. Altogether together different in nature or quality or significance. (opposite)
- 7. High in price or costing a lot of money (expensive)

Down

- 1. The act of moving forward toward a goal. (progress) 2. Talk between people
- (conversation)
- 4. Without interruption, unceasingly (constantly)





Survival Class

Unit 10: Grade 4 (Flesch-Kincaid Grade Level: 4.6) Grade 4 (Automated Readability Index: 4.8) Find This Story For Free at www.karencossey.com Unit 10 Page 1 Name:

Date:

Survival Class

Write the letter of the correct match next to each definition.

Created on TheTeachersCorner.net Match-up Maker

1.	Demonstrate	a. To start.
2.	Chatter	b. To come or go near to.
		c. The act of making something right or more
3.	Errand	accurate.
4.	Wring	d. A temporary shelter.
5.	instruction	e. The act of giving directions or orders.
6.	Approach	f. Continuing to exist or be alive.
		g. An act of bringing or sending something to a
7.	Survival	particular person or place.
		h. To speak rapidly and without saying anything
8.	Bivouac	important.
9.	Correction	i. To want to know or be curious about.
10.	Wonder	j. To twist and squeeze tightly.
		k. To explain or describe, especially by using many
11.	Launch	examples.
12.	Delivery	I. A quick trip taken for a particular purpose.

44 (444 (444 (444 (444 (444 (4

Imagine you are going into the bush with a friend for a few days. You have one backpack each to fit everything you need. What 10 items will you take with you and why? Write in paragraph format





Name: Date:



	_
1	
	///



Survival Class Answer Sheet

			created on the reading seements reading rand
1.	k	Demonstrate	a. To start.
2.	h	Chatter	b. To come or go near to.
			c. The act of making something right or more
3.	1	Errand	accurate.
4.	j	Wring	d. A temporary shelter.
5.	e	instruction	e. The act of giving directions or orders.
6.	b	Approach	f. Continuing to exist or be alive.
	f		g. An act of bringing or sending something to a
7.	1	Survival	particular person or place.
	d		h. To speak rapidly and without saying anything
8.	u	Bivouac	important.
9.	С	Correction	i. To want to know or be curious about.
10.	i	Wonder	j. To twist and squeeze tightly.
			k. To explain or describe, especially by using many
11.	а	Launch	examples.
12.	g	Delivery	I. A quick trip taken for a particular purpose.
-			



Unit 10 Page 4 CCSS RL.3.4, W3.1



Unit 11: Grade 2 (Flesch-Kincaid Grade Level: 2.6) Kindergarten (Automated Readability Index: 1.9)

Find This Story For Free at: www.karencossey.com Unit 11 Page 1

Use a dictionary to look up the meaning of any word you don't know from the list below. Next, find each word in the tree word search.



R T
J E V T
D A X Q
L C L L D T
Y B I N W A
P K Z D I I B
Q N E G V S L
L L Q I U Z Z



O E A O S E H O V S X D G S W T H D O N S F O B N O R M O U S A P Q U D X Z E I O E Y G P U B G Y H

K L C O M P E T I T I O N L J

J Q D V R X M P E K N Y Q I U C G M (



I L U S H Y J X H A J G Q H B S T R O L L C M T

E D G N F Q U N T A N G L E U S U J U C Q Z X P I B

NKKS GGCT YEIE KRKD

BOOM ENORMOUS GUSH SLINK COMPETITION EXHAUSTED LOUNGE STROLL


GLISTEN REALIZE UNTANGLE





Animal Genders and Collective Nouns (i.e. names for a group) Animal Male Female Young Group elephant bull cow calf herd or a memory zebra stallion mare colt herd or a dazzle lion lion lioness cub pride fox dog vixen cub skulk hippopotomus bull cow calf bloat	
Animal Male Female Young Group elephant bull cow calf herd or a memory zebra stallion mare colt herd or a dazzle lion lion lioness cub pride fox dog vixen cub skulk	
elephant bull cow calf herd or a memory zebra stallion mare colt herd or a dazzle lion lion lioness cub pride fox dog vixen cub skulk	
zebra stallion mare colt herd or a dazzle lion lion lioness cub pride fox dog vixen cub skulk	
Have some fun making up your own collective nouns, for example, perhaps you might call a group of monkeys a scramble or a scream; a group of sharks a scary or a stealth. A group of: Is called a: Crocodiles Hyenas	
Aardvarks Wildebeests Rhinoceros Monkeys Leopards	
Buffaloes Flamingoes	
Parrots Pandas Sharks Unit 11 Page	

Answer Sheet



E E G K F O M M T G Z R T R G M G O K U W U
E I N Q A U I Y L J I B E R F P E R V Y T Q
J T I E H Z T P G N K Y L X G A A I W E A B X Y
I L U S H Y J X H A J G Q H B S T R O L L C M T
W S A U A Y L Y L Q B J N V A C D N E K H M K W M U
E D G N F Q U N T A N G L E U S U J U C Q Z X P I B
N K K S
G G C T
Y E I E

BOOM ENORMOUS GUSH SLINK COMPETITION EXHAUSTED LOUNGE STROLL

CONCENTRATE GLISTEN REALIZE UNTANGLE

boom to make a deep, hollow noise. **competition** a situation where people compete, such as a contest or game. concentrate to give your attention or thought to one thing only. very large in size or amount; huge. enormous extremely tired, having used up all or nearly all of one's energy. exhausted glisten to shine or sparkle with reflected light. to flood out in large amounts and with great force; spurt. gush to lie or sit in a lazy way (often followed by "around"). lounge realize to understand in a clear way; to suddenly understand. to move as if afraid or ashamed; go quietly so as to avoid attention slink stroll to walk slowly without a clear goal or purpose. to free from a tangled or snarled condition. Unit 11 Page 4 untangle

KRK

www.karencossey.com

CCSS L.2.1A, L.2.4E

Answer Sheet





Crocodiles Bask or a Float

Hyenas Clan or a Cackle

Aardvarks Armory

Wildebeests Improbability

Rhinoceros Crash

Monkeys Tribe or Troop

Leopards Leap

Buffaloes Herd or Gang or Obstinacy

Flamingoes Flamboyance

Owls Parliament

Parrots Pandemonium

Pandas Embarrassment or a Cupboard or a Bamboo

Sharks Shiver







Carry on Carolina

Unit 12: Grade 4 (Flesch-Kincaid Grade Level: 4.3) Grade 3 (Automated Readability Index: 3.2)

Find This Story For Free at www.karencossey.com Unit 12 Page 1 Name: Date:

Carry on Carolina

Write the letter of the correct match next to each problem.

Created on TheTeachersCorner.net Match-up

Swap	a. To put or throw together in a confused pile.
Bellow	b. To put too heavy or great a load in or on.
Eventually	c. To shout loudly and with a deep tone.
	d. To stamp or walk heavily upon so as to smash or otherwise
Grab	harm.
Jumble	e. To speak in a sharp or angry way.
Scold	f. To tell the truth; confess.
Overload	g. To imagine or make believe.
	h. To close and open one eye quickly, as a sign of agreement or
Wink	friendliness.
Defeat	i. To win a victory over; beat in a game or battle.
Stomp	j. At a future time; in the end; finally.
Pretend	k. To take hold of suddenly or with force; snatch.
Admit	I. To exchange or trade.




www.karencossey.com

Imagine you are going away for the weekend and leaving your pet at home. The neighbour has promised to look after it. Draw a picture of your pet and leave a list of instructions for your neighbour of all the things they need to do to look after your pet. Remember to leave instructions about where they can find everything they will need.











Answer Sheet Carry on Carolina

Write the letter of the correct match next to each problem.

1.	1	Swap	a. To put or throw together in a confused pile.
2.	С	Bellow	b. To put too heavy or great a load in or on.
3.	j	Eventually	c. To shout loudly and with a deep tone.
	l.		d. To stamp or walk heavily upon so as to smash or otherwise
4.	k	Grab	harm.
5.	а	Jumble	e. To speak in a sharp or angry way.
6.	е	Scold	f. To tell the truth; confess.
7.	b	Overload	g. To imagine or make believe.
	h		h. To close and open one eye quickly, as a sign of agreement or
8.	h	Wink	friendliness.
q.	i	Defeat	i. To win a victory over; beat in a game or battle.
10.	d	Stomp	j. At a future time; in the end; finally.
11.	g	Pretend	k. To take hold of suddenly or with force; snatch.
12.	f	Admit	I. To exchange or trade.





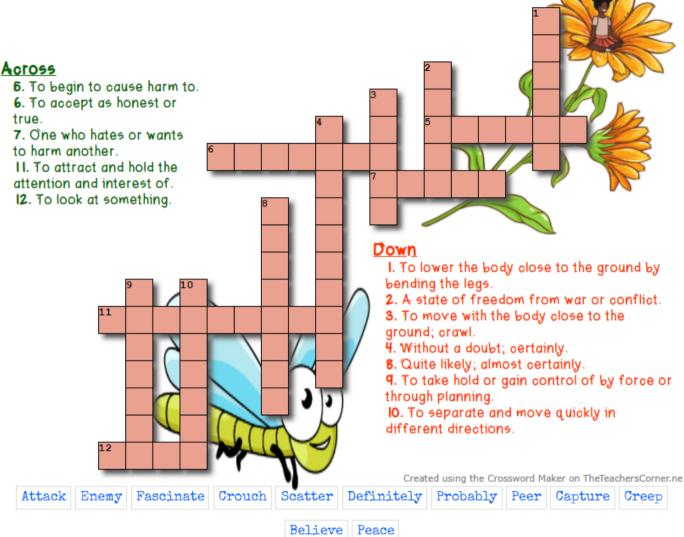


DRAGONFLY PEACE

Unit 13: Grade 4 (Flesch-Kincaid Grade Level: 4.2) Grade 3 (Automated Readability Index: 3.9)

Find This Story For Free at www.karencossey.com Unit 13 Page 1 Name: Date:

PRAGONFLY PEACE



Complete the crossword using the word list and Across/Down Clues

Delitovo Teado




Imagine you are a little person who has just ridden on the back of a dragonfly for the first time. Write about your experience in your diary, especially your feelings as you took off and when you arrived at your destination. What did you do when you got there? Draw a picture to illustrate



www.karencossey.com
00 00 00 115012 02200000 9:002:12

ANSWER SHEET

PRAGONFLY PEACE



www.karencossey.com

Unit 13 Page 4 CCSS RL 3.4 W 3.3



the bodyguard

Unit 14:
Grade 3 (Flesch-Kincaid Grade Level: 3.3)
Grade 3 (Automated Readability Index: 3.9)

Find This Story For Free at www.karencossey.com Unit 14 Page 1

Name:	Date:

the bodyguard

Use a dictionary to look up the meaning of any word you don't know from the list below. Next, find each word in the smile word search (up and down and diagonal direction).


```
OGHXV
flrom
BESBRYB
```



Decide on a fun name for the bodyguard dog and write a paragraph telling what he or she will be doing in one years time (it can be more than one thing). Draw a picture of him or her that matches something you write in your paragraph.

Name:		Date:	
the	e bodyguard i	n one years time	

the bodyguard answer sheet



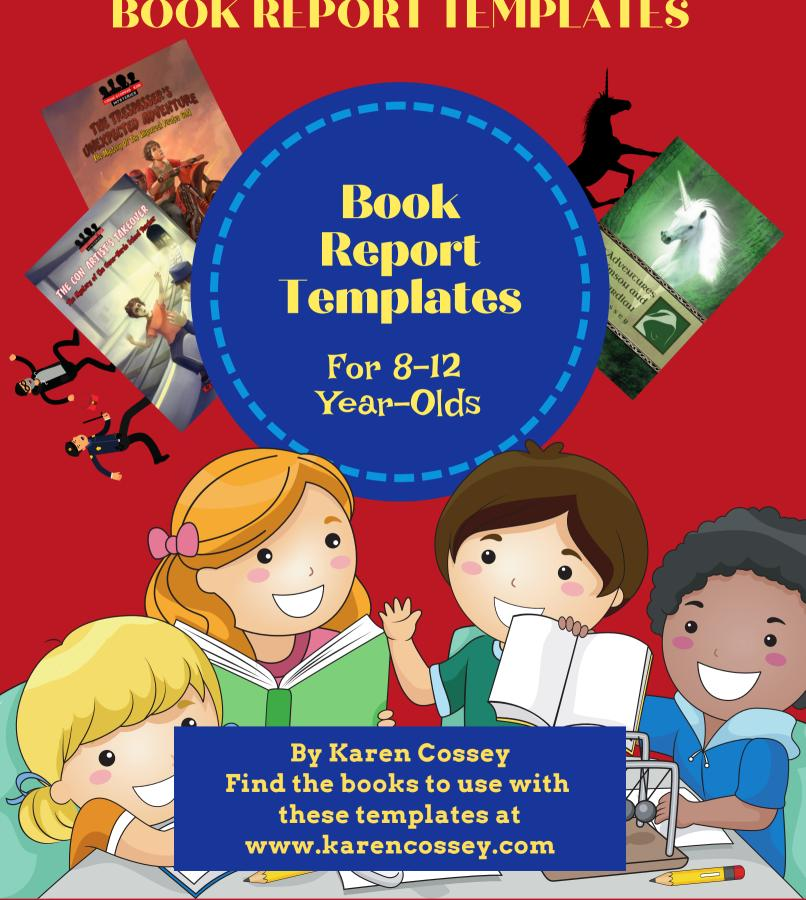
attempt an effort to do or accomplish something. bodyguard a person whose job is to protect another person or a group of people from harm. desperate having a great need or desire. detail a small item; a particular. note a short letter. observe to notice or see. obviously in a way that is easy to see or understand; clearly. to save for a particular purpose or person. reserve **responsibility** the condition or fact of being responsible. a sudden and powerful scare; an upset of the mind or feelings. Unit 14 Page 4 shock engaged in secret or confidential activities, as a spy. www.karencossey.com undercover

not usual or ordinary; not common; remarkable.

CCSS RL.3.4 W3.3

unusual

FOR TEACHERS/ HOMESCHOOL PARENTS BOOK REPORT TEMPLATES



BOOK REPORT TEMPLATES

Single Page and Multi-Page Book Report Templates For:

THE ADVENTURES OF CRIMSON AND THE GUARDIAN



THE CRIME STOPPER KIDS MYSTERIES SERIES





FIND THESE BOOKS AT WWW.KARENCOSSEY.COM

TETZMS OF USE

Book Report Templates © 2020 Karen Cossey https://www.karencossey.com

You have permission to copy and use these worksheets and resources for your personal and classroom use. These worksheets and resources may NOT be sold, hosted, reproduced, repackaged, or redistributed in whole or in part, for any reason. This includes "giving" someone your copy that you are no longer using. Please direct others to my website for them to download themselves. Also, these worksheets and resources can not be stored on any other site (including blog, Facebook, Dropbox, etc.). Note: Graphics used in these worksheets and resources have been purchased and are used with permission.

Book Report Templates for: The Adventures of Crimson and the Guardian



A Medieval Children's Story for 8-10 year olds full of Unicorns, Dragons and Magic!

Crimson, the last of the elusive unicorns, steps into young orphaned Kinsey's path and life. Within minutes Kinsey finds herself battling a huge and dangerous river monster with nothing but a magical cloak and a dagger. Somehow she survives, and with her sense of adventure awakened, she agrees to travel with Crimson on an incredible journey towards more danger than she could ever imagine.

At every encounter Kinsey discovers more about the cloak's magic secrets and surprises herself with her own abilities. But war is looming—has she learned enough to be able to defeat the Snake and the deadliest enemy of all, the Pegasus of Peril?

Find out more at www.KarenCossey.com

Get your copy at: http://getbook.at/amazononline

OR

www.karencossey.com/childrens-book-store/#ACGShop







	_					-	B 4	
		-				Λ	- IN/A	
ST	u	$\boldsymbol{\omega}$	ъ.	1	- 1	$\overline{}$		

BOOK TITLE:
THE ADVENTURES OF CRIMSON
AND THE GUARDIAN

AUTHOR'S NAME: KAREN COSSEY

SHORT SUMMARY:	MAIN CHARACTERS:
	STORY SETTING:
MAIN CONFLICT:	
	MY THOUGHTS/OPINION:
RESOLUTION:	
KESOLUTION:	
	MY BOOK RATING:
	NNNN

MY BOOK REPORT

Name:

δαce:





INTROOUCTION

Book Title: The Adventures of


Crimson and the

Guardian

Book Author: Karen Cossey

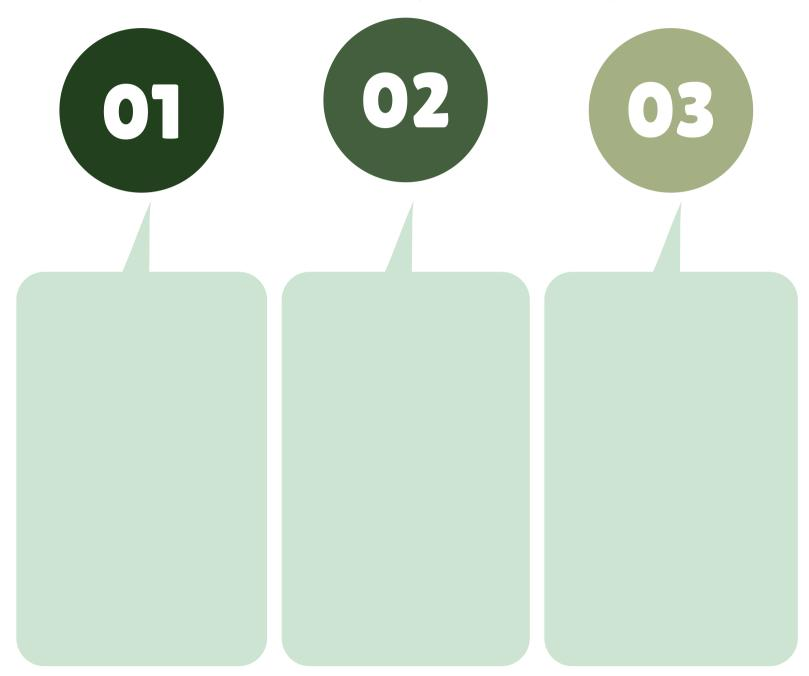
MAIN CHARACTERS

Name and draw two of the main characters:



MY FAVORITE DARTS

Write one or two sentences describing your three favorite parts of the story:





STORY SUMMARY

Draw your favorite scene from the story:

			-
Who were the main	characters? Who	was their main ener	ทน
hat was talked abo			
	1		
A			









long time ago?)
Where did the story take place? In one place or many places? Where did the major event the story was leading up to (the climax)happen?

What were two or three events that happestory. What was the major event the story (the climax)? What event happened after	ened during the was leading up to the climax?
How did Kinsey change in her self- confidence from the beginning of the story compared to the end of the story?	

Why did you of stars you	like or not would rate	like this sto	ory? (Color in	the number
\Rightarrow	\Rightarrow	\Rightarrow	\sim	\sim
escribe your	r favorite d er traits a	haracter an	nd why you li	ked them ory.

Describe what you would change in the story and why you would change it.





Design your own book cover for 'The Adventures of Crimson and the Guardian'. You can change the title, but remember to include the author's name.

www.karencossey.com

Book One of the Crime Stopper Kids Mysteries



The Trespasser's Unexpected Adventure
The Mystery of the Shipwreck Pirates Gold

Logan had no idea that trespassing could lead to so much trouble.

All he wanted was to explore some out-of-bounds caves by himself but instead he finds a new friend and load of danger.

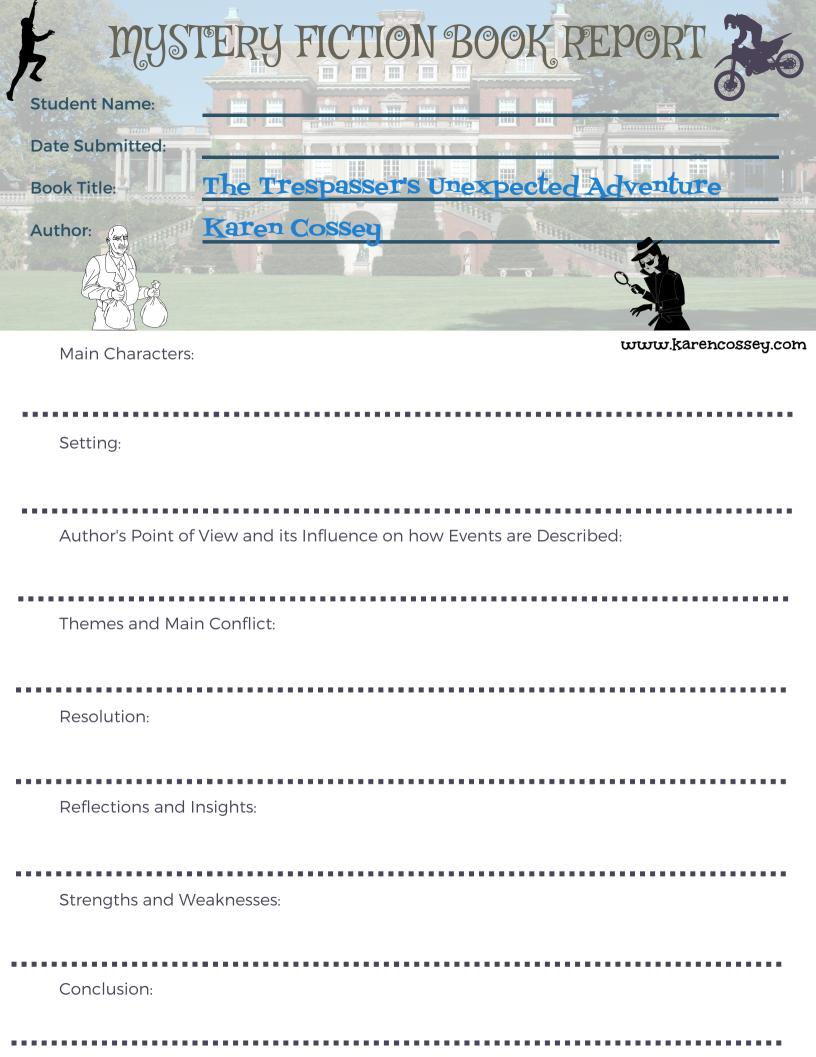
Before he knows it, his new friend and he are captured by gold smugglers and left in a burning fire with no way out!

How will they survive?
And how will they save their friends?

Find out more at www.KarenCossey.com

Get your copy at: http://viewBook.at/amazonstores
OR

www.karencossey.com/childrens-book-store/#TUAShop





Name:

Date:











Book Title: The Trespasser's Unexpected Adventure

Book Author: Karen Cossey

MAIN CHARACTERS

Nan	ne the	four	main cha	racters and	write 1–2	sentences to	describe	each one
						,		
	1			,		,		
					1			
								_
				,				








SECONDARY CHARACTERS

Name four secondary characters and write 1-2 sentences to describe their role in the story.

		,			
		<u>, </u>			
		<u>, </u>			
		<u>, </u>			
					—// / <i>/</i>
					_
					_
					/
		"		1	A P
					1 8
				, "/	
				" '	\
			\	\downarrow	/
www.kar	encossey.com) (II 2
- -	•		7		

MY FAVORITE PARTS

Write one or two sentences describing your three favorite parts of the story:





SETTING AND POINT OF VIEW

SCrit	Whos	eve e point o	for the sto nts happene of view was	d in the s the stor	iree pi story. y wri	tten from	ere an 1?	rere
							,	
				<u> </u>				
1				<u> </u>				
							1	
					-		_	
							_	





Outline the main events in the story. Write about three parts: the beginning, the middle, and the end


	 <u> </u>		·		
	1				



PLOT CONTINUED...

Outline the main events in the story. Write about three parts: the beginning, the middle, and the end

			-			
			-			



www.karencossey.com

6


MAIN THEMES

What were three main themes in the story? Explain why you think this using examples from the story.

				100	

CONCLUSION

What was your opinion of the story. Explain why using examples. How would you write the ending differently?



Book Two of the Crime Stopper Kids Mysteries



The Con Artist's Takeover The Mystery of the Unco-Nerdo School Teacher

Meeka has a secret that scares her into silence, a burden she can't even trust with her friends. All Logan, Nate and Poet want to do is help her, but when they uncover a crime, Meeka acts like she wishes they weren't there. Will they have enough loyalty and bravery to not only solve the mystery but save their friendship...and their lives?

Find out more at www.KarenCossey.com

Get your copy at: https://viewbook.at/amazonbookshop

OR

www.karencossey.com/childrens-book-store/#CATOShop

MUSTERY FICTION BOOK REPORT

Student Name:

www.karencossey.com

Date Su	ubmitted:			W W	F
Book Ti	itle:	The Con Artist	's Tal	Keover	14
Author		Karen Cossey			
A A A A A A A A A A A A A A A A A A A	4				1
П	The story s	etting and main events are:		The conflicts in the story are:	
Ш					
	The cha	aracters in the story are:		The themes found in the story are:	
ш					
ш					
ш					
ш					
Ι.					
Н	The links to	The Trespasser's Unexpected Adventure' are:	Th	ne lessons I learned from the story an	e:

BOOK REPORT

Name:

Date:





Book Title: The Con Artist's Takeover

Book Author: Karen Cossey

www.karencossey.com

MAIN CHARACTERS

_	 		 	1	 	
	 		 		 _	
		<u> </u>	 	1		

SECONDARY CHARACTERS

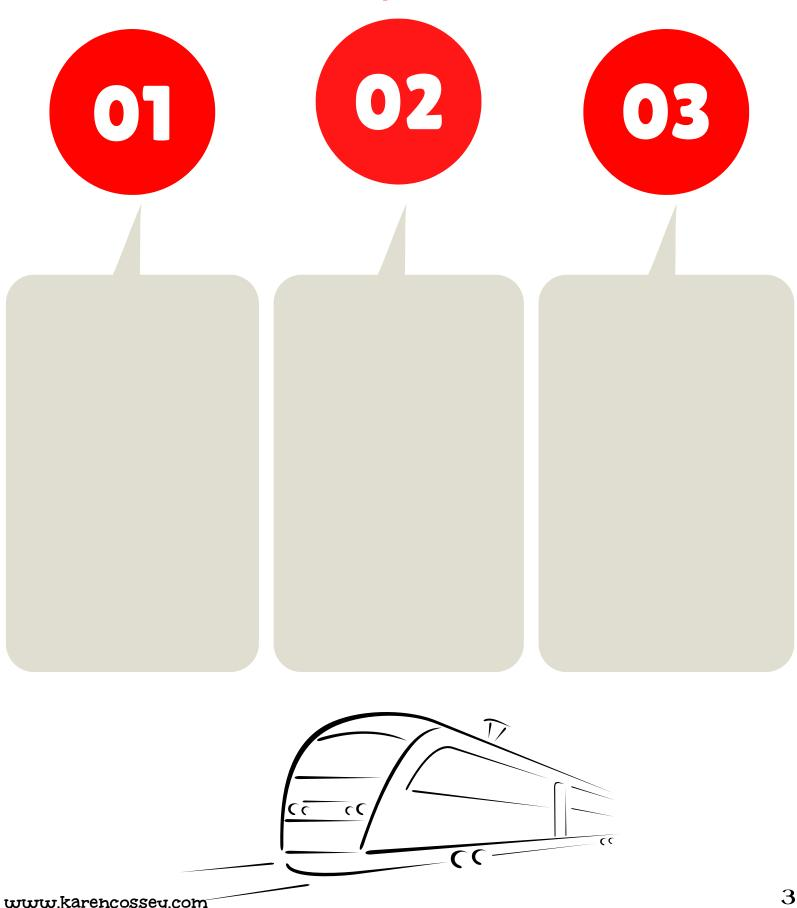
Name four secondary characters and write 1-2 sentences to describe their role in the story.

				<u> </u>
			 	_
			 	_

www.karencossey.com

MY FAVORITE PARTS

Write one or two sentences describing your three favorite parts of the story:



SETTING AND POINT OF VIEW

Describe the main setting for the story and three places where different events happened in the story. Whose point of view was the story written from?





Outline the main events in the story. Write about three parts: the beginning, the middle, and the end

	-		 	 		
				 		.,
	. <u> </u>			 		
	 1		 	 		
	 					,
	 					,
	W. s.	4				,
			_			
1			_	 		
			_	 		
			À.	 		.,
	É					
			7_			,
			_	 		
			1			

PLOT CONTINUED...

Outline the main events in the story. Write about three parts: the beginning, the middle, and the end

			Ti-					
			1					



MAIN THEMES

What were three main themes in the story? Explain why you think this using examples from the story.

CONCLUSION

jou lik	ed and	disli]	ked. Ho	യ യ	ould	gout	write	e the	ending	diffe	f wha rently
	,										
	,	1					,		1	1)	
										1	
									•		
											7.
											J
										> 6	
									L	3	
								5			h
								⟨ ⟩	•		



Thanks for using these templates!

